



PPH Water Quality Assistance Update

Noah Katz Water Quality Program Manager &

Nicole Schmidt Water Quality Program Coordinator

Overview

- TMDL Deliverables
- Rainwater Capture Project
- Blue Weeks Signage
- Coastside Pet Waste Program
- Drainage Map
- First Flush Results





Water



Climate



Wildlife



Agriculture







Fire and Forest Health

Stormwater and Sanitary Sewer System Inspections and Mapping

- TMDL Implementation Actions:
 - 1. "Inspect sewer and stormwater laterals and all other components connecting facilities at Pilar Point Harbor to the sanitary sewer system"
 - 2. "Evaluate effectiveness and proper performance of sewage collection systems (sewage dump stations, sewage pumpout stations, sewer lines, etc.) for the harbor marine and harbor amenities"
- Re-inspect stormwater lines with #4 rating
 - DI1 → DI2: drains to Inner Harbor Outfall
 - DI3 → Outfall (First Flush Site)
 - CB3B → CB31
 - SAB → Unknown

Work planned for this summer

- Cost estimate: \$10,400
- Work to be completed over 2 nights to minimize disruption

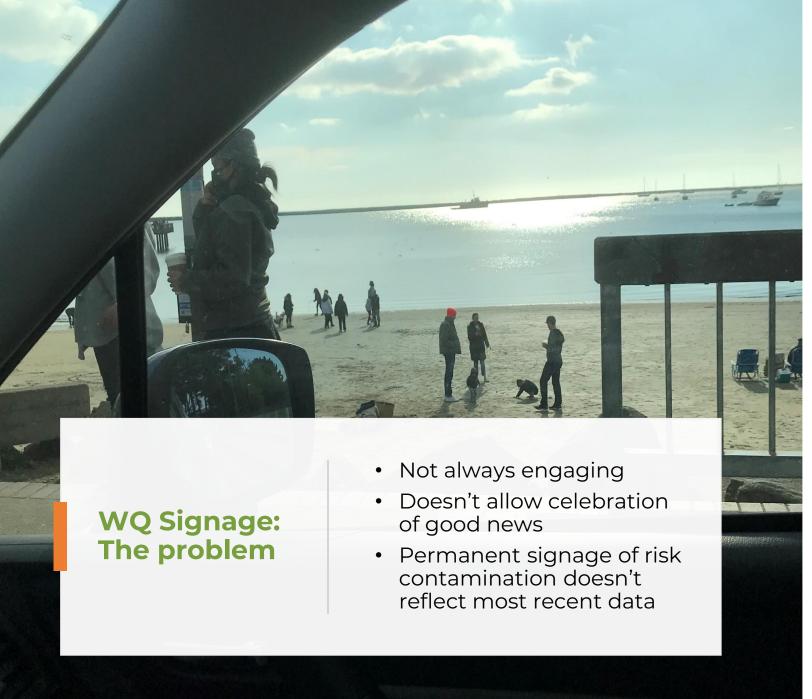


South Stormwater Lines

Stormwater Capture

- DWR Grant submitted
- Water resources project
- Co-benefits:
 - Water quality
 - Water security
 - Beautification/greening
- Lot Area = \sim 435,000 sq ft
- Average capture potential = ~5-million gallons*
- Usage offset potential = 86%















Swimming, wading, and contact with water and sand is not advised due to excessive bacteria.

Yellow Flag: Use Caution

Increased health risk for water contact. Bacteria levels are above the State Health Standards limit.

Blue Flag: Low Risk

Low health risk for water contact. Bacteria levels are within State Health Standards limit.







WATER QUALITY FLAG WARNING SYSTEM POTENTIAL HEALTH HAZARD

The bacteria levels at this beach are tested weekly. The following flags indicate current levels of bacteria & associated health risk:



Black Flag: Beach is Closed

Swimming, wading, and contact with water and sand is not advised due to excessive bacteria.



Yellow Flag: Use Caution

Increased health risk for water contact. Bacteria levels are above the State Health Standards limit.



Blue Flag: Low Risk

Low health risk for water contact. Bacteria levels are within State Health Standards limit.







Pillar Point Harbor Beach Water Quality Status



Red Light: Beach is Closed. Swimming, wading, contact with water and sand not advised. There is a Water Quality Hazard

Yellow Light: There is an increased health risk for swimming and wading, Bacteria results do NOT meet State Health Standards.

Green Light: The most recent weekly water quality testing indicates Low health risk for water contact. Bacteria results are within State Health Limits.

Be advised, there is always some risk with beach water contact. Beach water contact may a cause illness. Do not swallow water. Shower and towel dry after water contact. Water quality conditions can change at any time.

Tenga un cuenta...

Current Site Conditions* (September 13, 2021; data available on September 15)

Sample	PPH 8 (Mavericks?)		PPH 7		PPH 5				
Date	Low Risk - Green Light			Low Risk - Green Light			Low Risk – Green Light		
	Total coliform	E. coli	Entero	Total coliform	E. coli	Entero	Total coliform	E. coli	Entero
9/7/2021	20	<10	<10	160	10	<10	95	<10	10
8/30/2021	<10	<10	<10	10	10	<10	2723	10	10
8/23/2021	189	75	20	62	<10	<10	253	10	30
8/16/2021	20	20	<10	871	20	<10	884	63	20
8/9/2021	52	<10	10	41	10	10	<10	<10	31
30-Day Geometric Mean	44.53	38.73	14.14	81.26	11.89	10.00	490.44	18.47	17.94

Sample	PPH 9			
Date	Low Risk – Green Light			
	Total coliform	E. coli	Entero	
9/7/2021	238	10	<10	
8/30/2021	805	10	41	
8/23/2021	213	41	161	
8/16/2021	10	<10	<10	
8/9/2021	41	10	10	
30-Day	110.84	14.23	40.41	
Geometric				
Mean				

WQO	Single-Sample	Geomean (of at least 5 weekly samples (collected within a 30 day period)
Total Coliform	10,000	1,000
E. coli	400	200
Enterococcus	104	35

Figure 1. WQOs from https://www.smchealth.org/beaches









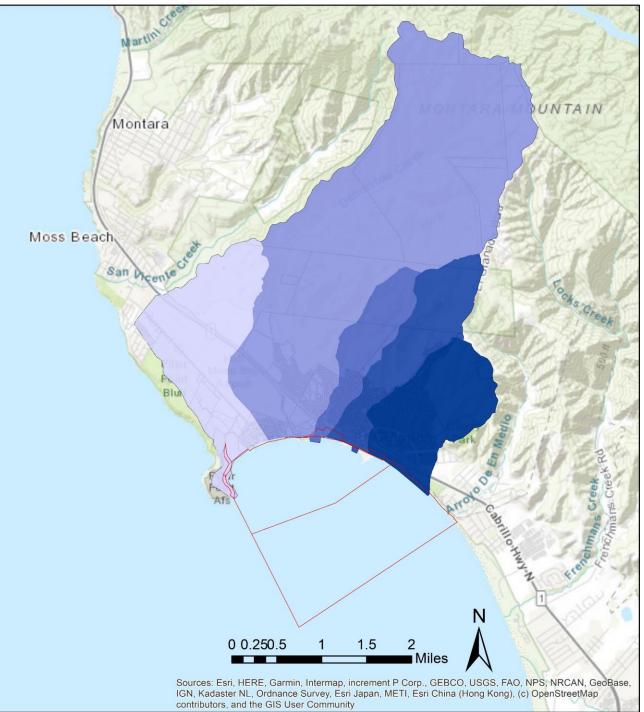
Coastside Pet Waste Outreach Program

- Literature Review and Adaptive Management
- Public Pet Waste Management Stakeholder Group
- Volunteer Pick-Up Events
- Table Local Events
- Print Materials
- Website
- Social Media

Pillar Point Harbor Sub Watersheds











First Flush 2021 Water Quality Results

Nicole Schmidt
Water Quality Program Coordinator























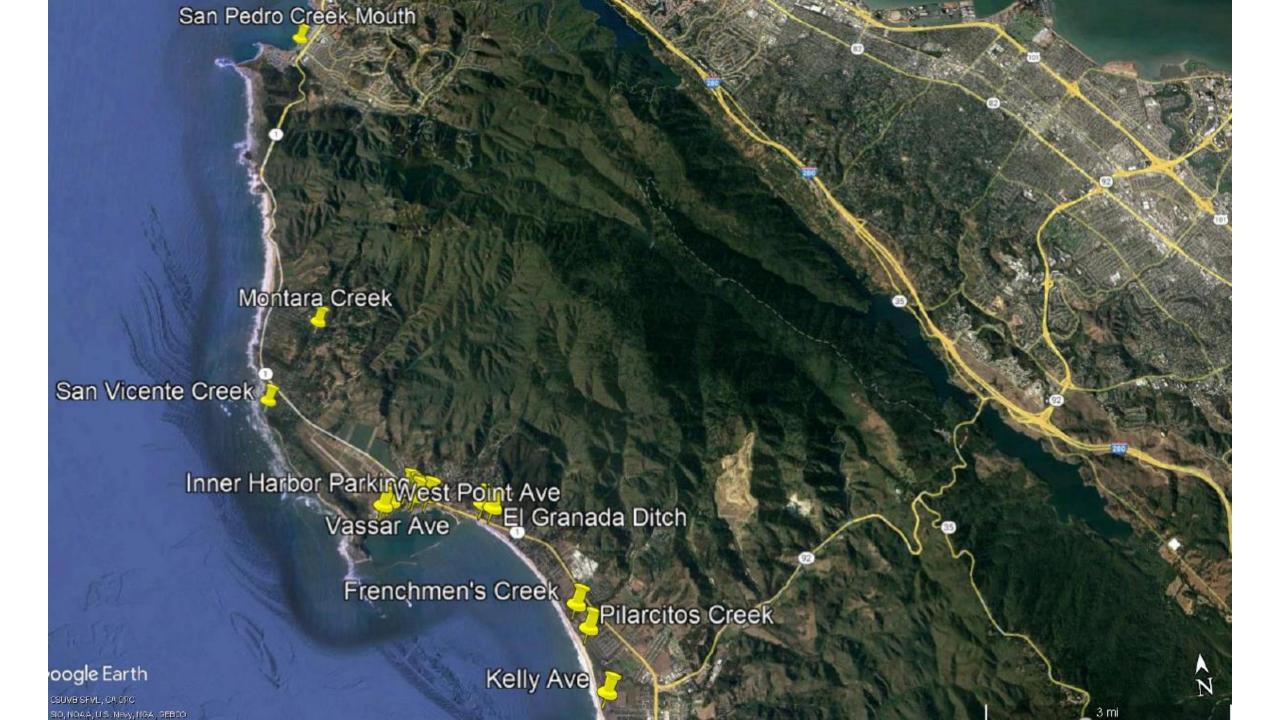


What do we test for?

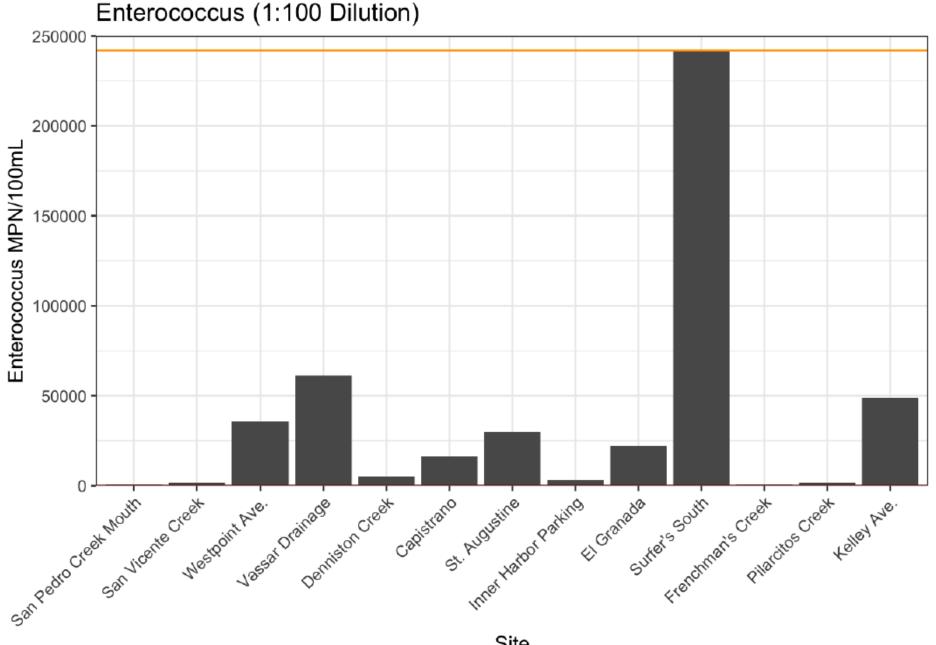




Pollutant	Potential Sources	Effects
Fecal Indicator Bacteria (<i>E. coli, Enterococcus</i>)	Feces of warm blooded animals (humans, dogs, horses, wildlife etc.)	Indicator for pathogens that harm human health
Nutrients (nitrates and orthophosphates)	Fertilizer, pesticides, detergent	Ecosystem and recreation impacts
Metals (copper, zinc, lead)	Gutters, roofs, brake pads, industrial waste, paint, fire	Human health impacts, reduced reproduction of marine mammals
Total suspended solids	Construction, erosion, agricultural runoff, fires	Impacts water column and is an indicator of presence of other contaminants in the water
Physical measurements (electric conductivity, temperature, observations)	Rain influences, minerals, salts	Conductivity tells us if we captured the rain, high temperatures has ecological impacts, observations give context to data







Vassar Drainage





2021 First Flush Lead

