Poplar Beach Gateways Plan **Alternatives Workshop**

April 24, 2019







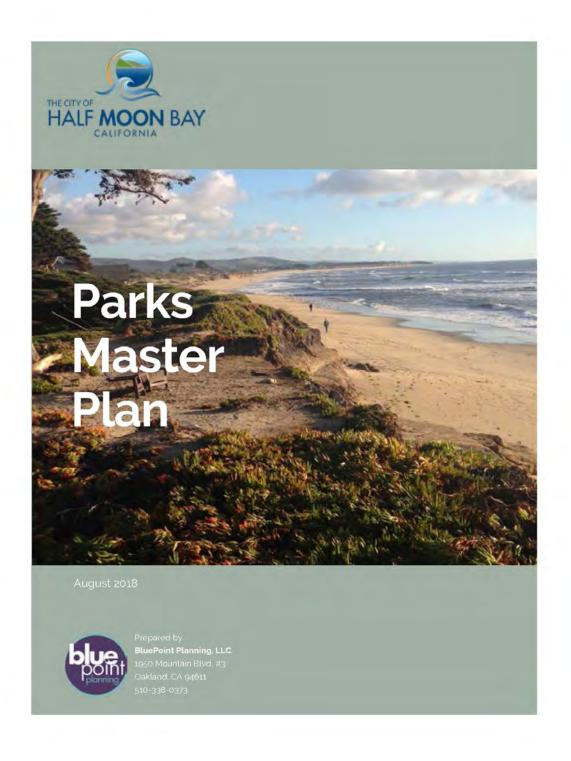


PROTECTING and ENJOYING OUR PARK



PROJECT BOUNDARY

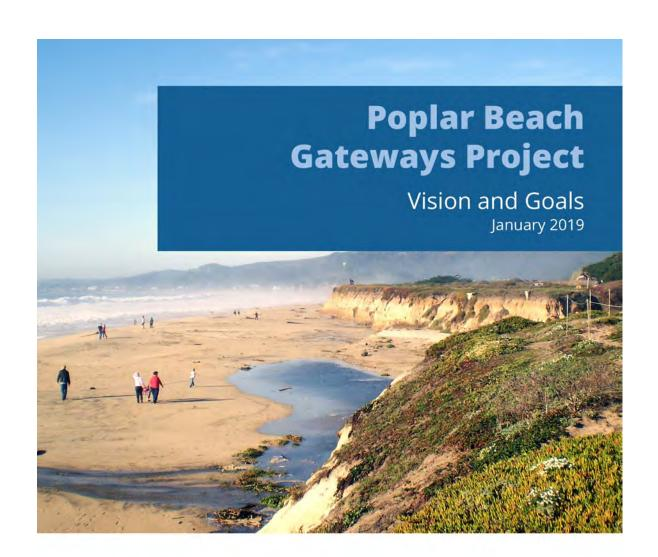




VISION

A passive park designed for the enjoyment of nature and the views to the ocean, with access to the beach below the bluffs.

- 2018 Half Moon Bay Parks Master Plan



Vision

A passive park designed for enjoyment of nature and the views to the ocean, with access to the beach below the bluffs.

- 2018 Half Moon Bay Parks Master Plan

Protect and enhance the natural resources and open spaces of Poplar Beach Park.

Consider bluff erosion and the effects of sea level rise in planning of park improvements.

Balance access to and through the Park and the beach for all users.

Provide low-impact amenities to support passive enjoyment of the park.

Provide for a wellmaintained, safe, and secure Park and surroundings.

URBAN RUNOFF & LOCALIZED EROSION



BLUFF RECESSION 2050



BLUFF RECESSION 2100

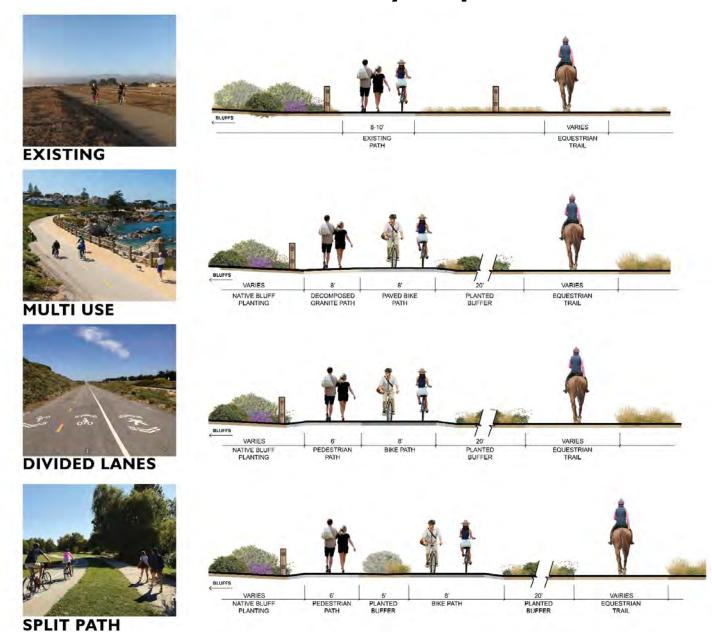


CONCEPTUAL TRAIL LOCATION



COASTAL TRAIL OPTIONS

Which do you prefer?

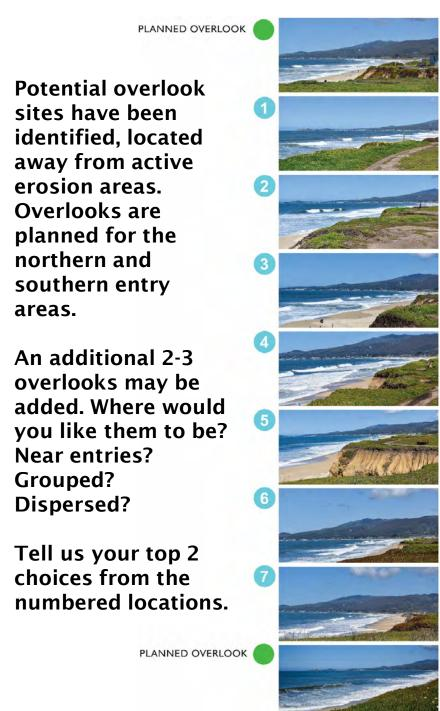


TRAIL SURFACE OPTIONS

Which do you prefer?

SURFACING	INITIAL COST	MAINTENANCE COSTS	AESTHETICS
ASPHALT GOOD FOR BIKES & STROLLERS	\$	Requires surface treatment every 5- 10 years	Most closely resembles the current trail
DECOMPOSED GRANITE GOOD FOR RUNNERS	\$\$	Requires surface treatment & rehabilitation	Blends in with natural surroundings
CONCRETE GOOD FOR BIKES AND STROLLERS	\$\$\$\$	Very little maintenance costs	Significant visual impact due to light color

POTENTIAL OVERLOOK SITES





OVERLOOK CHARACTER

Which do you prefer?

All overlooks will have seating, interpretive signage, access management, and landscape protection/enhancement.



INFORMAL



MODERN FORMAL



RUSTIC FORMAL

ACCESS MANAGEMENT

Which do you prefer?

Managing pedestrian access to the bluffs is vital to maintaining their longevity. Fencing and native vegetation will help keep the park healthy for years to come.



EXISTING FENCING



POST & ROPE



THREE BOARD FENCE



METAL CABLE

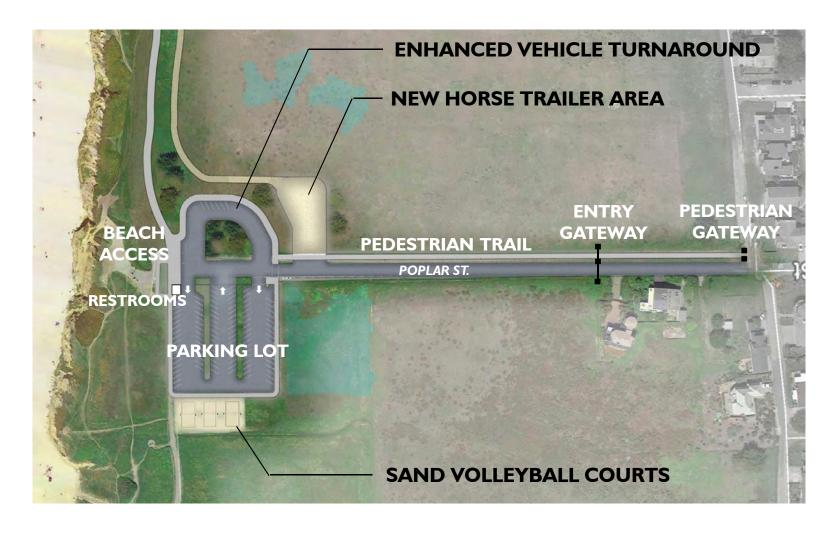


NATIVE VEGETATION

POPLAR BEACH ENTRANCE

Do you support a drop-off/turnaround, relocated horse trailer parking, sand volleyball?

Entry area will have entry gateways, restrooms, trash and recycling, bike racks and bike station, improved pedestrian trail, beach access and overlook.




GATEWAY FEATURE OPTIONS

Which do you prefer?

An entry gateway feature is proposed at the location of the existing entry gates.

Gates will remain open for vehicle access as they are currently.







PEDESTRIAN GATEWAY

MATERIAL OPTIONS







WOOD

METAL

MEMORIAL & DONOR ELEMENTS

Memorial benches are increasing erosion problems in their current locations, and will be relocated to the east side of the Coastal Trail. Additional memorial/donor opportunities may be considered.



Existing Bench



Bench Relocation



Demonstration Garden



Wall Tiles



Boardwalk



Memorial Pavers

VERTICAL ACCESS

Access to the beach will be improved.









SIGNAGE

Interpretive and wayfinding signage will be provided.













RESOURCE PROTECTION & ENHANCEMENT



Salix lasiolepis

Arroyo Willow

Lasthenia californica

California Goldfields



POPLAR BEACH GATEWAYS PLAN

Sisyrinchium bellum

Western Blue-eyed

WORKSHOP PROCESS

- Commissioners' clarifying questions
- Open House public input session
- Reconvene for public comment
- Commission discussion
- Closing remarks from staff

NEXT STEPS

Public Comment Period through May 8

www.half-moon-bay.ca.us/556/Poplar-Gateways-Plan

Brittney Cozzolino 650-750-2014 Bcozzolino@hmbcity.com

- Input Summary and Analysis Report
- Draft Poplar Gateways Plan Preferred Alternative